
# SIENA EDGE™

REGION BOSTON







UNILOCK TECH SHEET

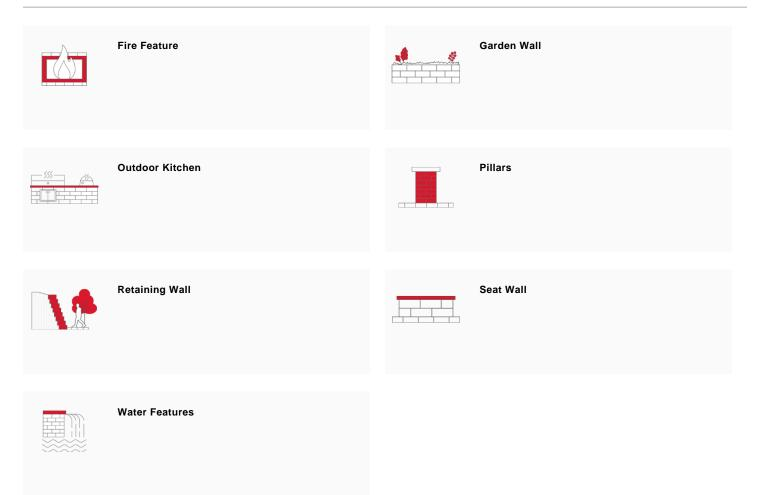
## **UNILOCK** Exclusive Technologies

CLASSIC COAT

SIENA EDGE™

## **APPLICATIONS**

Note: Not all sizes are suitable for every application. Contact Unilock Representative for assistance.



**UNILOCK** TECH SHE

## COLORS

#### GRANITE FINISH: CLASSIC



ALMOND GROVE FINISH: CLASSIC





in and

STANDARD

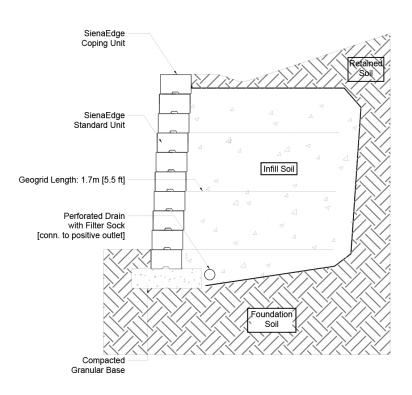
#### SANDSTONE FINISH: CLASSIC



STANDARD

## TYPICAL CROSS SECTION

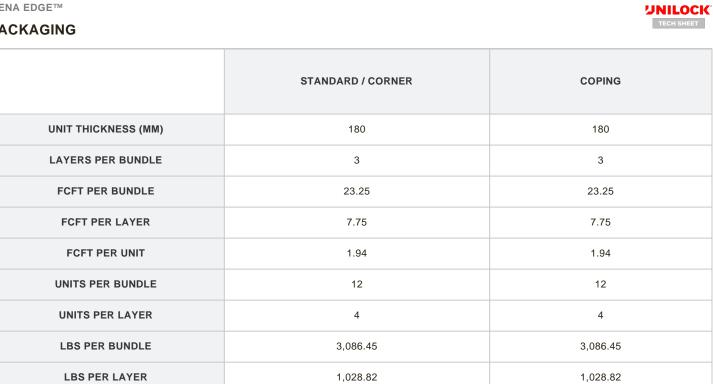
Note: Base, screed bed, infill aggregates and or reinforcements may vary based on project requirements or as specified by engineer.



SIENA EDGE™
-------------

### PACKAGING

LBS PER UNIT



257.20

257.20

## INSTALLATION NOTES

#### SIENAEDGE™

SienaEdge is a modular concrete retaining wall system that is used to stabilize and contain earth embankments, large and small. The SienaEdge wall system is a fully-engineered, structural retaining wall system constructed as either a "gravity" wall (no geogrid) or a geogrid-reinforced wall. It can be used for applications up to 30ft (9m) or even higher with proper design. The ideally-sized block provides fast, efficient machine-placed installation, while still offering a manageable weight for manual maneuvering if required. It eliminates complex estimations and ordering with the innovative multifunction block design, integrating standards & corners into the same block. The closed-end Standard block is ideal for building corners, ending two-sided seat walls and is able to create both vertical or battered walls, all with one block.

Contact Unilock Representative for actual color samples and availability. Unilock reserves the right to change product information without notice.

PDF Generated August 31, 2024, 1:21 pm

