NORDIC COBBLE[™]

CIRCLE PATTERN

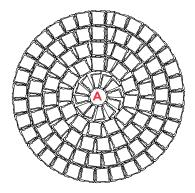
In order to build circles, modification cuts to several units are required to accommodate the tighter radii of the inner rows. Based on personal preference, you may choose to increase precision by making additional cuts.

Note: The very rustic style of Nordic Cobble allows for loose joint cuts which are are visually forgiving especially once the joint sand has been swept in.





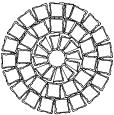
NOTE: This row can also be modified for a tighter joint if desired.



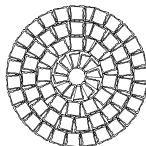
Diameter

Row 1 = 12"
Row 2 = 20"
Row 3 = 28"
Row 4 = 36"
Row 5 = 44"

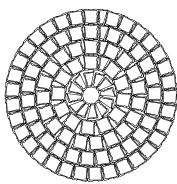
ROW 3



ROW 4

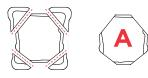


ROW 5



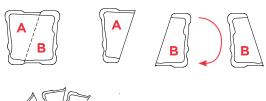


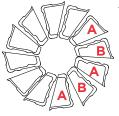
CENTER STONE

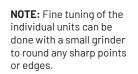


4 cuts

ROW 1 (MODIFIED UNITS)







UNILOCK.COM | 1-800-UNILOCK